HYDRAULIC EXCAVATOR







Product Features & Specifications

13.4 gal / min

8.9 gal / min

3,046 psi

OPERATING PERFORMANCE						
Operating Weight	3,900 lb	(1,770 kg)				
Max. Bucket Breakout Force	4,250 lb	(1,928 kg)				
Max. Arm Digging Force	1,843 lb	(836 kg)				
Arm Length	3 ft 8.5 in	(1,130 mm)				
Slew Speed	9.2 rpm					
Traction Force	4,361 lb	(1,978 kg)				
Ground Pressure	4.3 psi	(29.4 kPa)				
Max. Travel Speed						
Low Range	1.4 mph	(2.2 km / hr)				
High Range	2.6 mph	(4.2 km / hr)				

ENGINE			
Model / Make	Yanmar / 3T	nmar / 3TNV74	
Displacement	60.6 cu in	(.98 L)	
Horsepower @ 2,400	15 hp	(11.1 kW)	
Max. Torque @ 1,800 rpm	38.2 ft-lb	(51.8 Nm)	
FLUID CAPACITIES			
Engine Lubrication	4.5 qt	(4.3 L)	
Cooling System	4.0 qt	(3.8 L)	
Fuel Tank Capacity	5.8 gal	(22.0 L)	
Hydraulic Reservoir Capacity	4.2 gal	(16.0 L)	





(50.9 L/min)

(33.6 L/min)

(21.0 mpa)





ENGINE

HYDRAULIC

Total Hydraulic Flow

Auxiliary Hydraulic Flow

System Operating Pressure

- U.S. EPA Final Tier 4 Emission Compliant
- Engine Preheat
- Extended Life Coolant
- Dual Element Air Filters
- Automatic Fuel Bleed System

ELECTRICAL

- Multi-Informational Display
- Visual Indicator for Engine Preheat, High Speed, Water Temp and Fuel Gauge
- Function Keys Transition Between Hour / Trip Meter, Time and Alarm, and Contrast Adjustment
- Hour Meter and Travel Alarm

TAKEUCHI FLEET MANAGEMENT

- 2 Year Standard Service
- Minimize Downtime
- Remote Diagnostics
- Utilization Tracking
- Proactive Maintenance
- Control Costs

UNDERCARRIAGE AND FRAME

- Triple Flanged Track Rollers
- Hydraulically Retractable Track Frame
- Low and High Range Travel with Auto Downshift
- Adjustable Width Backfill Blade
- Cast Iron Wrap Around Protective Counterweight
- 9" Rubber Track

HYDRAULIC

- Variable Displacement Piston Pumps
- Cushioned Boom and Swing Cylinders
- Pilot Operated Joystick Controls
- Hydraulic Oil Cooler
- Steel Hydraulic Tank with Fluid Level Sight Gauge
- Primary Auxiliary Circuit
 Plumbed to Arm with 1-Way and
 2-Way Operation

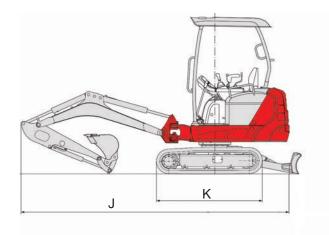
WORKING EQUIPMENT

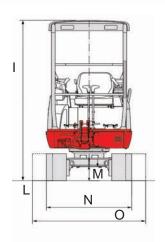
- Top Mount Boom Cylinder
- Hydraulic Hoses Protected Inside of Boom and Arm
- Long Arm with Integrated Thumb Mount
- Dual Pin Position Bucket (optional)
- Mechanical Bucket Quick Coupler (optional)
- Main Pin Hydraulic Thumb (optional)

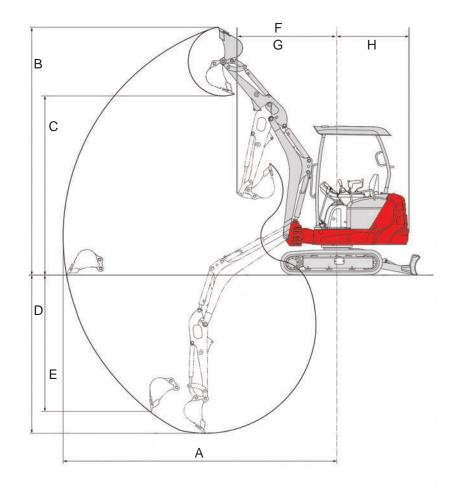
OPERATOR'S STATION

- ROPS / TOPS / FOPS Four Post Canopy
- Pattern Change Valve (ISO or SAE)
- Suspension Seat with Fore and Aft Adjustments
- Auxiliary Hydraulics Controlled with Foot Pedal
- 2" Retractable Seat Belt
- 3" Non-retractable Seat Belt (optional)

TB216 Compact Excavator







	MACHINE DIMENSIONS			
Α	Maximum Reach	13 ft 5.0 in	(4,090 mm)	
В	Maximum Dig Height	12 ft 3.2 in	(3,740 mm)	
С	Maximum Dump Height	8 ft 10.5 in	(2,705 mm)	
D	Maximum Dig Depth	7 ft 10.0 in	(2,390 mm)	
Ε	Maximum Vertical Dig Depth	6 ft 9.1 in	(2,060 mm)	
F	Front Swing Radius	4 ft 10.3 in	(1,480 mm)	
G	Front Swing Radius (Offset)	3 ft 9.4 in	(1,155 mm)	
Н	Tail Swing Radius	3 ft 6.3 in	(1,075 mm)	
I	Transport Height	7 ft 5.8 in	(2,280 mm)	
J	Transport Length	12 ft 8.3 in	(3,870 mm)	
K	Undercarriage Length	4 ft 11.9 in	(1,520 mm)	
L	Track Width	9.0 in	(230 mm)	
M	Ground Clearance	8.1 in	(205 mm)	
Ν	Track Width Retracted	38.6 in	(980 mm)	
0	Track Width Extended	51.2 in	(1,300 mm)	



TB216 Compact Excavator









The TB216 has a wide range of features to make any job easier. Standard equipment includes an improved multi-informational display, automatic, load sensing two-speed travel, pilot operated joystick controls, long arm with integrated thumb mount, a high capacity cooling system, and convenient filter and service access.

The boom comes equipped with a topside boom cylinder and the hydraulic plumbing is well protected within the boom and arm.

Auxiliary hydraulics and boom pivot are controlled using the foot pedals located on the left and right side of the floor, and a pattern change valve is conveniently positioned inside the seat pedestal.

The TB216 is rugged, dependable, and productive. It provides exceptional value, and demonstrates outstanding performance.



© 2019 Takeuchi Manufacturing (U.S.), Ltd. All Rights Reserved. Printed in the U.S.A. In accordance with our established policy of continued improvement, specifications and features are subject to change without notice. Pictures may show options other than standard equipment.

FÖRM: TB216 Compact Excavator Spec Sheet - Oct. 2019 (TFM) s/n 216101378 ~

